



# Towards an arsenic-free oral treatment for human African trypanosomiasis due to *Trypanosoma brucei* rhodesiense: a new tool for disease elimination

**Elisabeth Baudin**, Olaf Valverde Mordt, Deolinda Alves, Jorge Seixas, Marshal Lemerani, Charles Wamboga, Veerle Lejon, Aita Signorell, Enock Matovu



# Introduction – Background and context on *Trypanosoma brucei* rhodesiense HAT

#### **FACTS**

Most acute and severe form of sleeping sickness transmitted by tse-tse flies

Targeted for elimination as a Public health problem by 2030 (WHO NTD roadmap)

#### **CHALLENGES**

Up to now, the only available treatment for advanced (stage 2) *T.b. rhodesiense* HAT was **melarsoprol**, an injectable **arsenic derivative** with high toxicity.

#### **RESULTS**


2018: Fexinidazole, a simple all-oral, 10-day treatment for both stages of the Sleeping sickness due to T.b. gambiense is approved. 2019: Start of Trial for T.b. rhodesiense HAT

#### GOAL

2024: Extend fexinidazole indication to *T.b. rhodesiense* HAT (both stages).

Regulatory work under industrial partner responsibility

Preparing access to new treatments

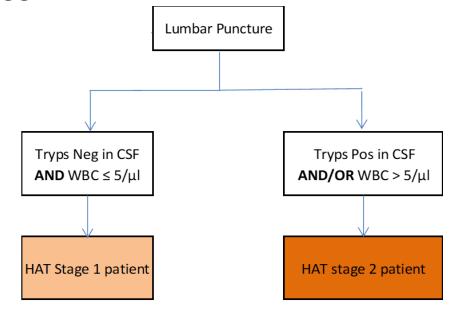






# Introduction – Diagnosis of *Trypanosoma brucei* rhodesiense HAT

- Diagnosis is complex with 3 main steps:
  - Clinical signs and symptoms
  - Research for the parasites in body fluids (direct microscopy)
  - Staging disease progression, with analysis of cerebrospinal fluid after lumbar puncture
- Decision tree







source: DNDi



source: DNDi



# Introduction - objectives of the study

- To show that fexinidazole offers an alternative to melarsoprol in stage-2 r-HAT patients and to suramin in stage-1 r-HAT patients
- **Primary objective:** to show that the fatality rate (r-HAT or treatment related deaths) at the end of hospitalization is < 8.5% in stage-2 patients (toxicity)
- Main secondary objective: to show that the proven failure rate (r-HAT or treatment-related death, or relapse) at or before 12 months in patients with stage 2 r-HAT treated was below the 12% unacceptable rate
- **Other secondary objectives**: efficacy on both stages, safety, *pharmakocinetics of* fexinidazole



# Introduction – registration and funding and of the study

- Sponsored by DNDi
- co-funded by EDCTP and the Foundation for Science and Technology (FCT)
- Multi partners study with Epicentre responsible for data management and statistics
- **Ethics:** 
  - National Health Science Research Committee in Malawi,
  - Independent Ethics Committee and the Vector Control Division–Research and Ethics Review Committee in Uganda
  - Commission Cantonale d'Ethique de la Recherche (Geneva, Switzerland).
- Registration ClinicalTrials.gov (NCT03974178)



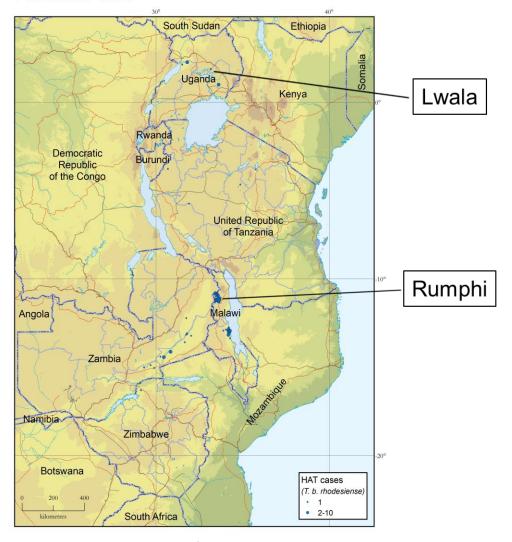
#### Methods

- Design: Multicentre, open-label clinical trial, conducted in Uganda (Lwala hospital) and Malawi (Rumphi district hospital) (reference hospitals for HAT)
- Inclusion criteria: Patients with confirmed parasitological T.b. rhodesiense infection, ≥ 6 years old, ≥ 20 kg body weight and able to ingest at least one complete meal a day
- Schedule of events:



- Sample size calculation: need of 34 stage-2 evaluable patients at the end of hospitalisation, based on feasibility and a possible rejection that fatality rate is ≥ 8.5% (threshold agreed with WHO experts group)
- Statistics: Confidence intervals (CIs) estimated using Clopper-Person exact method; one-sided exact test at the significance level of 5%

Rhodesiense HAT cases in Estern and Southern Africa. Period 2019–2020.



Source: WHO HAT Atlas



### Results: patients disposition and baseline characteristics

Recruitment 25 months + 12 months follow-up

First patient first visit: 29 Sept. 2019

Last patient last visit: 12 Oct. 2022

Total of 45 patients included, 44 completed treatment

Baseline Characteristics	Total (N = 45)
Age in years – median	24
Male - n (%)	31 (68.9)
Female - n (%)	14 (31.1)
Pregnant women - n (%)	1 (2.2)
Stage	
- Stage 1 - n (%)	10 (22.2)
- Stage 2 - n (%)	35 (77.8)

- Evaluable population: 44 patients including 34 stage 2 and 10 stage 1
  - Non evaluable: 1 death unrelated to either treatment or r-HAT during treatment period in a stage 2 patient (Data safety monitoring board conclusion)



# Results: primary & secondary efficacy endpoints

**Primary objective:** To show that the fatality rate (r-HAT or treatment-related death) at the end of hospitalization in patients with stage 2 r-HAT was smaller than an unacceptable rate of 8.5%.

n (%), 90% CI	Stage 2 (N = 34)
Death possibly related to r-HAT or to fexinidazole	0 (0.0), [0.0 - 8.4]; p=0.048

**Main secondary objective:** proven failure rate (r-HAT or treatment-related death, or relapse) at 12 months visits was below the 12% unacceptable rate

n (%), 90% CI	Stage 2 (N = 34)	Stage 1 (N = 10)	Total (N = 44)
Failure rate at M12	1 (2.9), [0.2 - 13.2] ; p=0.073	0 (0.0)	1 (2.3), [0.1 - 10.3] ; p=0.025

- 1 relapse at Week 9
- No failure in stage 1



# Results: Safety

- Mainly digestive adverse events, small ECG QT prolongation (12 to 16 ms)
- 3 serious adverse events\* (1 leading to death\*\*)

System Organ class/Preferred Term	Number of patients (%), related to fexinidazole
Hospitalization period	
Gastrointestinal disorders	10 (22.2%)
Vomiting	6 (13.3%), 1
Nausea	2 (4.4%), 0
Gastritis	1 (2.2%), 1
Investigations	9 (20.0%)
Electrocardiogram U-wave abnormality	3 (6.7%), 1
Electrocardiogram QT prolonged	2 (4.4%), 2
Electrocardiogram T wave abnormal or inverted	2 (4.4%), 0
Blood pressure increased	1 (2.2%), 1
Metabolism and nutrition disorders	4 (8.9), 0
Hypoalbuminemia	3 (6.7%), 0
Infections and infestations	3 (6.7%), 0
Malaria	2 (4.4%), 0
Blood and lymphatic system disorders	2 (4.4%), 0
Nervous system disorders	2 (4.4%), 0
Renal and urinary disorders	2 (4.4%), 0
Acute kidney injury **	1 (2.2%), 0
Musculoskeletal and connective tissue disorders	1 (2.2%), 0
General disorders and administration site conditions	1 (2.2%), 0
Cardiac disorders	1 (2.2%), 0
Vascular disorders	1 (2.2%), 0

System Organ class/Preferred Term	Number of patients (%), related to fexinidazole
Follow-up period	
Infections and infestations	2 (4.4%), 0
Pneumonia *	1 (2.2%), 0
Urinary tract infection *	1 (2.2%), 0

pregnant woman: 3rd trimester.
Healthy child after >1 year follow up



#### Conclusions

#### r-HAT trial results:

- Promising alternative to existing drugs
- Primary objective achieved, main secondary on both stages combined
- One relapse confirmed: same r-HAT strain
- Safety results are favourable (no new safety signals from what was known in gambiense-HAT)

#### **Regulatory:**

- EMA EU-M(edicines)4all procedure: positive scientific opinion received in December 2023
- WHO is preparing updated treatment guidelines
- Registration ongoing in the two countries (Uganda and DRC) to be followed by approval of use by the remaining endemic countries













# Thanks to the patients, their families and health staff who cared for them

Thanks to the Investigators

Principal Investigator:

Prof. Dr. Enock Matovu, Makerere University (Uganda)

Coordinating Investigators:

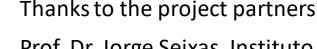
Dr. Charles Wamboga: Ministry of Health (Uganda)

Marshal Lemerani, Ministry of Health (Malawi)

Site Investigators and teams:

Lwala (Uganda): Dr Anthony Eriatu

Rumphi (Malawi): Dr Westain Tizgo Nyirenda



Prof. Dr. Jorge Seixas, Instituto de Higiene e Medicina Tropical de Lisboa (Portugal)



Prof. Veerle Lejon Institut de Recherche pour le Développement (France)



Dr. Aita Signorell, Swiss TPH (Switzerland)











